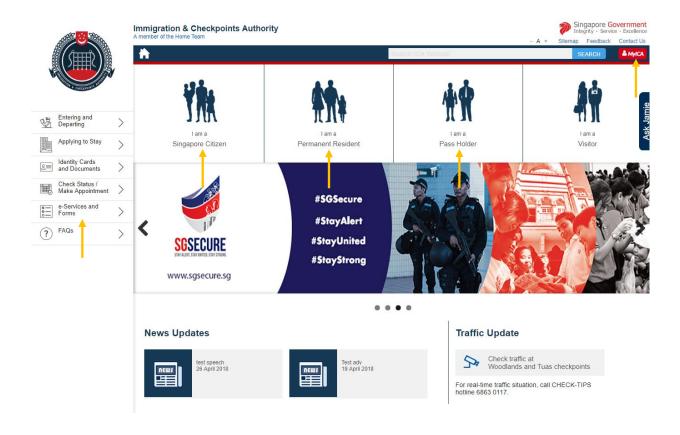
# STEP-BY-STEP GUIDE TO USE THE ELECTRONIC PERMANENT RESIDENCE SYSTEM

1) Navigate to the electronic Permanent Residence (ePR) system

Start the application process from ICA's website through either of the below methods:

Login to MyICA from the top navigation bar and access **e-Services > Permanent Residence > Apply/Sponsor for Permanent Residence** from the dashboard

- a) From the left sidebar, e-Services and Forms > Apply for Permanent Residence
- b) From the shortcut I am a Pass Holder > Becoming a Permanent Resident > Apply Online
- c) From the shortcut I am a Singapore Citizen > Sponsor Stay in Singapore > Permanent Residence > Click here for information > Apply Online
- d) From the shortcut I am a Permanent Resident > Sponsor Stay in Singapore > Permanent Residence > Click here for information > Apply Online



If you are following methods b to e you will also need to verify your status and select your preferred action in the process. For Employment Pass Holder who wishes to apply as the spouse of your Singapore Citizen or Permanent Resident (if applicable), you will have to select "I am a... Singapore Citizen or Permanent Resident" and your Singapore Citizen or Permanent Resident will need to login in his/her SingPass.

#### I am a...









## I want to...

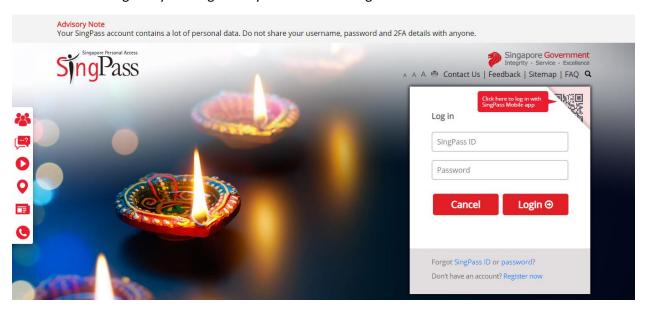




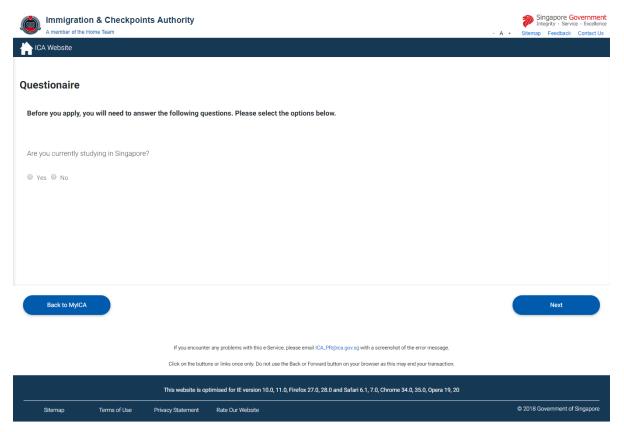




You will need to login to your SingPass if you are not a foreign student.



If you are a foreign student, you will need to answer a questionnaire to determine your eligibility



- 2) After you have successfully logged in, select the icon shown to you which indicates the PR category you are applying for.
  - a) If you are applying for your spouse and/or child(ren) or parents, you will see one of the following:

#### **Application for Singapore Permanent Residence (PR)**

I want to apply for ...









b) If you are applying as an Employment Pass or S pass holder, you will see the following:

### Application for Singapore Permanent Residence (PR)

I want to apply for ...



 $\star$  If you are the spouse of a SC or PR, you may choose to apply for PR under his/her sponsorship.



c) If you are applying as a student, you will see the following:

Application for Singapore Permanent Residence (PR)

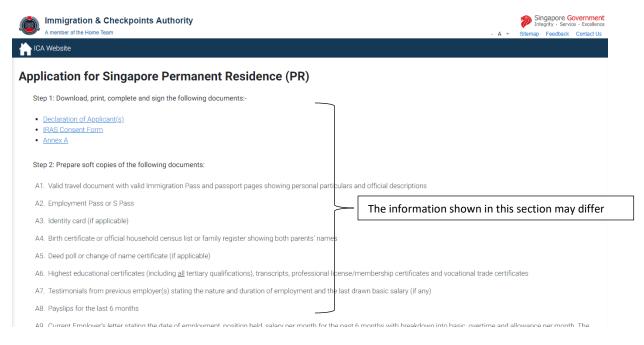
I want to apply for ...



\* If you are the spouse of a SC or PR, you may choose to apply for PR under his/her sponsorship.

Back to MyICA

3) Prepare the stated documents required in steps 1 and 2.



#### 4) You can either

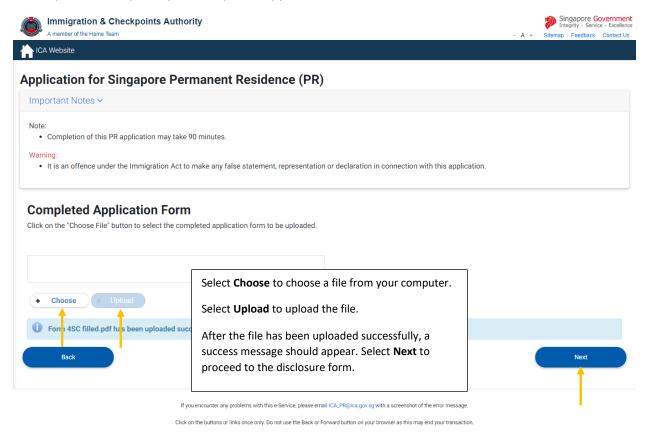
- I. Download the PR application form, complete it electronically and return to the same page to upload the form (<u>recommended</u>) or
- II. Complete the PR application form online.



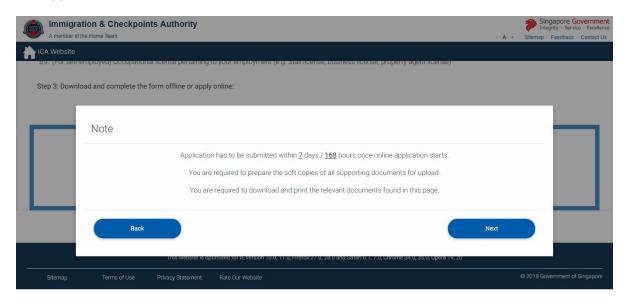
5) If you chose to complete the form offline, you may select "Upload Completed Form" to upload your completed application form.



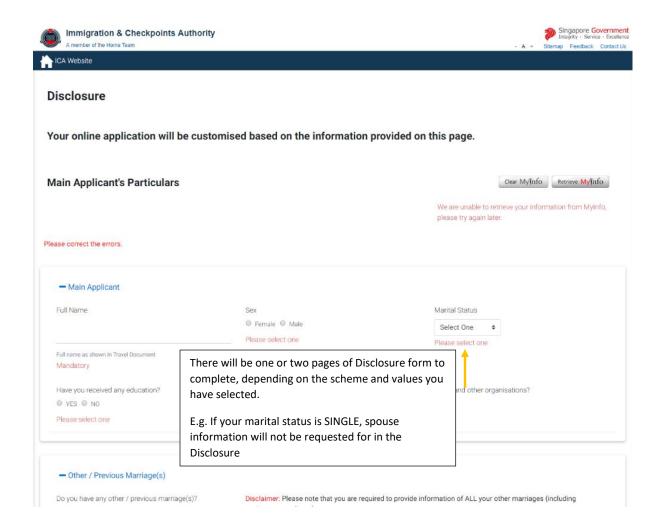
Please proceed to upload your completed application form.



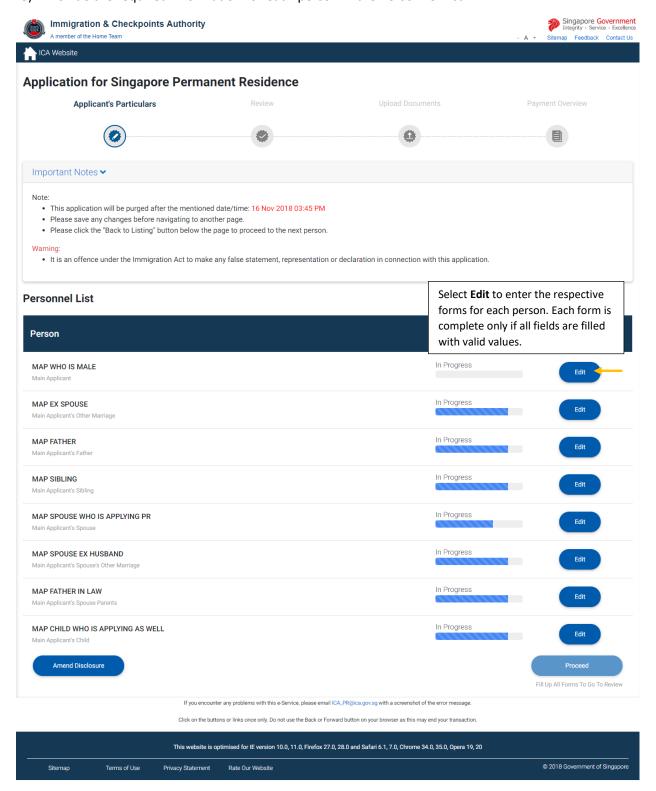
6) Ensure that your application is submitted within <u>7 days/ 168 hours</u> once you upload the application.

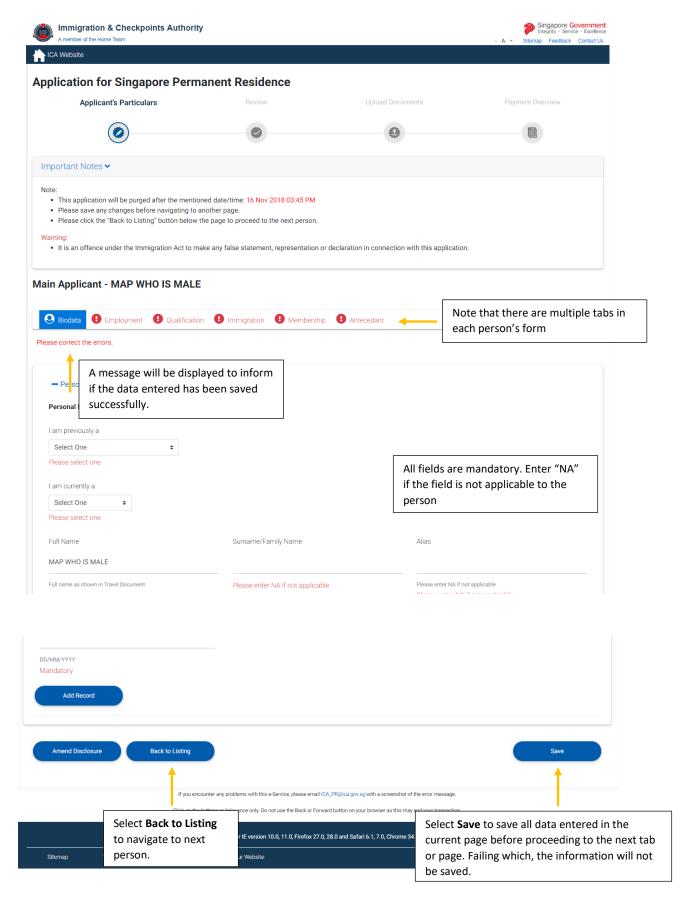


7) Provide the required information in the Disclosure page. Note that all fields are mandatory. The inputs provided will determine the information required in the online form.

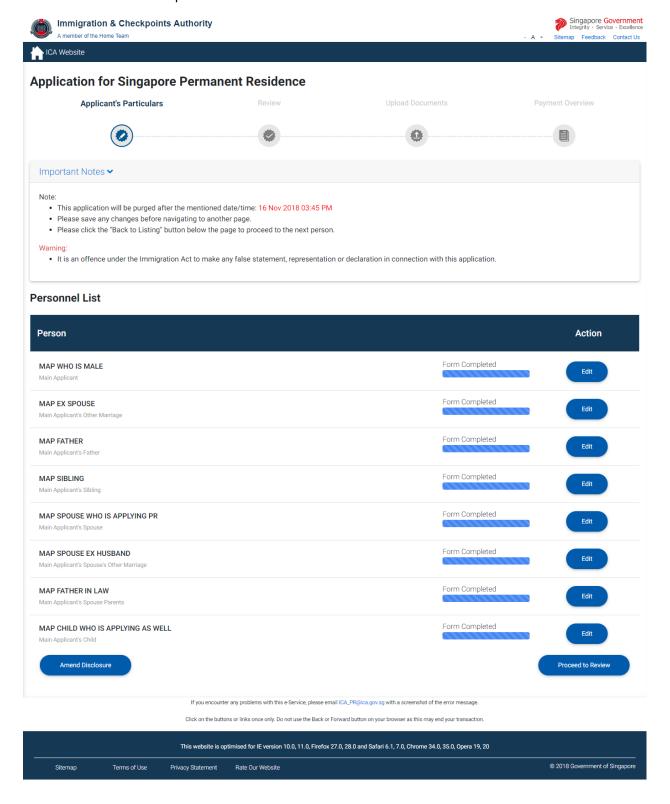


8) Provide the required information for each person in the Personnel List.

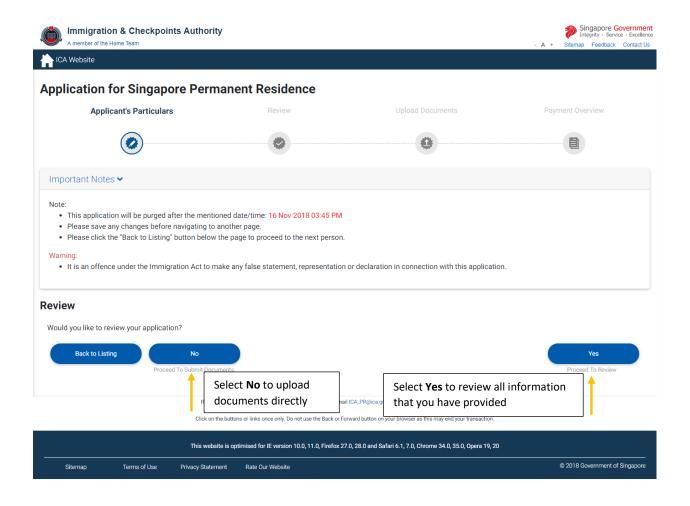




9) After the required fields are completed, the "Proceed" button will be enabled. Select "Proceed" to move to the next step.



10) You may choose to review all information entered or proceed to upload documents immediately.



If you have chosen to review your application, you will see the following: Singapore Government
Integrity · Service · Excellence **Immigration & Checkpoints Authority** ap Feedback Contact Us ICA Website **Application for Singapore Permanent Residence Applicant's Particulars** Review 0 Important Notes > • This application will be purged after the mentioned date/time: 16 Nov 2018 15:45 Please save any changes before navigating to another page. • It is an offence under the Immigration Act to make any false statement, representation or declaration in connection with this application. **MAP FATHER's Information** - Personal Information Personal Particulars Full Name Surname/Family Name MAP FATHER MALE Full name as shown in Travel Document Date of Birth Country/Place of Birth 01/01/1960 AFGHAN AFGHANISTAN Key in DD/MM with 00/00 if day or month is not available Relationship BIOLOGICAL You have indicated that your father's present whereabouts is in AFGHANISTAN. If you would like to amend your choice, please click on the "Amend Disclosure" button at the bottom of the page. Full Employment History
 (in chronological order starting from current) You have indicated that your father is unemployed. If you would like to amend your choice, please click on the "Amend Disclosure" button at the bottom of the page. Please select an option from following list RETIRED WORKER OR PENSIONER Next Person If you encounter any problems with this e-Service, plea

November 2018

0, Firefox 27.0, 28.0 and Safari 6.1, 7.0, Chrome 34.0, 35.0, Opera 19, 20

Select **Amend Disclosure** to amend any incorrect information entered

Privacy Statement

Rate Our Website

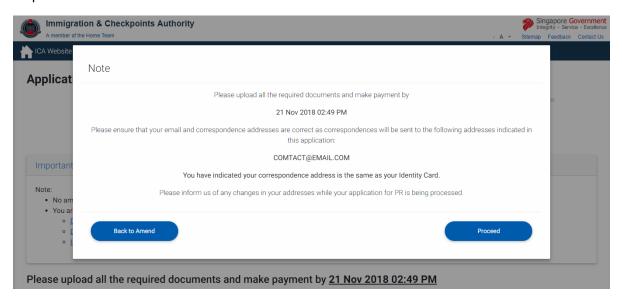
Sitemap

Terms of Use

Select Next Person to continue

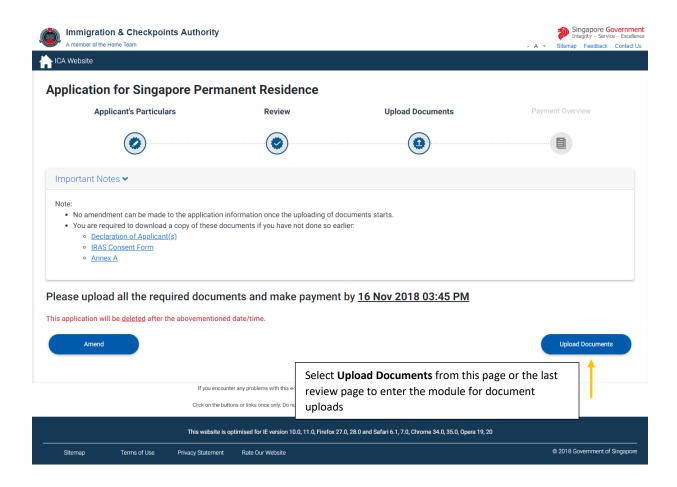
© 2018 Government of Singapor

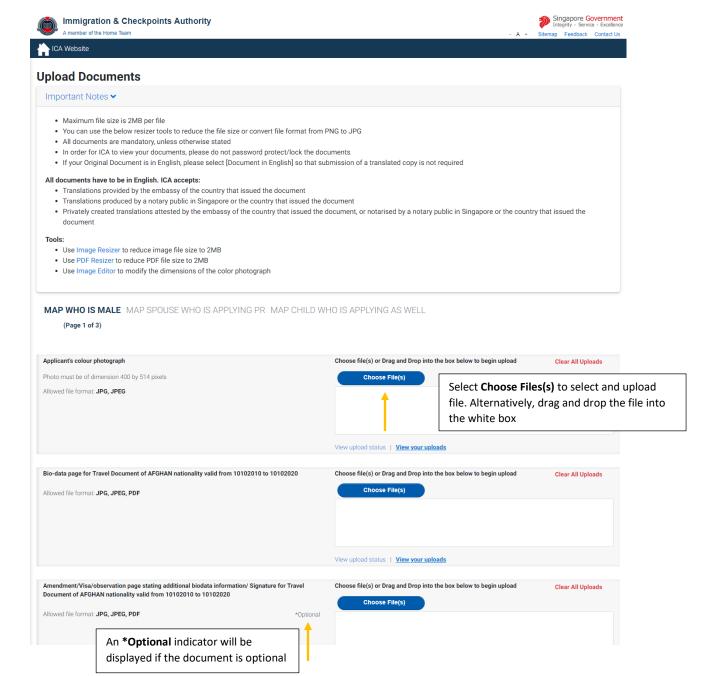
11) Before you upload your documents, you will be shown the stipulated date/time, your email address and your correspondence address. Ensure that your email address is correct. Click on "OK" to proceed.

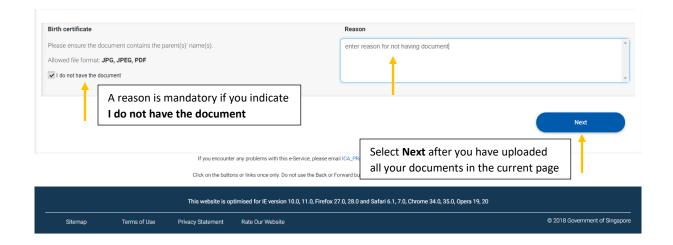


#### 12) Proceed to upload the documents.

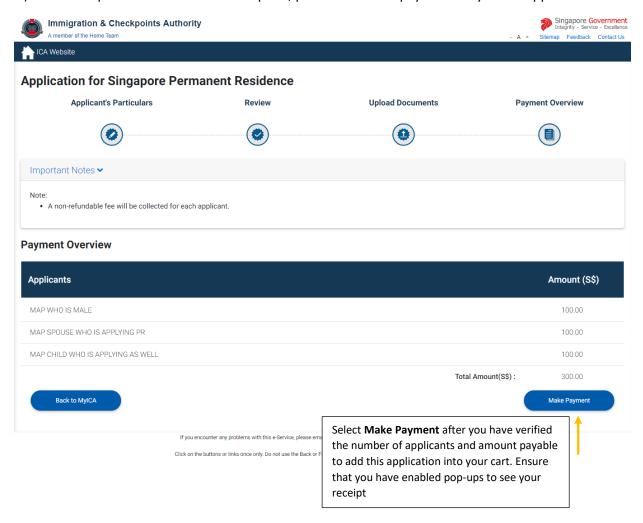
\*Important note: **No amendment** can be made to the application information after uploading has started.



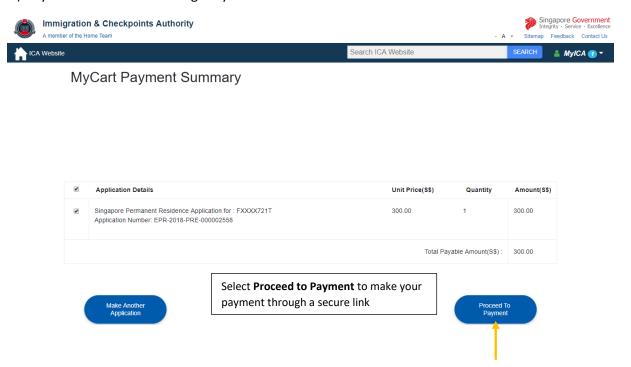




13) After the upload of documents is complete, proceed to make payment for your PR application



14) Payment will be done through MyCart



- 15) An acknowledgement page will be shown to indicate the successful submission of your application
- 16) You may download a copy of the application form in PDF format before the stated date and time.

